# **EFS** Transportation

# IL&FS Transportation Networks Limited Analyst Presentation – May 2013



May 07, 2013



This presentation has been prepared solely by IL&FS Transportation Networks Limited ("ITNL") and does not constitute a prospectus or placement memorandum or an offer to acquire any securities. This presentation or any other documentation or information (or any part thereof) delivered or supplied does not and should not be deemed to constitute an offer.

No representation or warranty, express or implied is made as to, and no reliance should be placed on, the fairness, accuracy, completeness or correctness of such information or opinions contained herein. The information contained in this presentation is only current as of its date. Certain statements made in this presentation may not be based on actual historical information or facts, and may be "forward looking statements", including without limitation those relating to the general business plans and strategy of ITNL, its future financial condition and growth prospects, future developments in its industry and its competitive and regulatory environment, and any other statements which contain words or phrases such as 'will', 'expected to', 'horizons of growth', 'strong growth prospects', etc., or similar expressions or variations of such expressions. These forward-looking statements involve a number of risks, uncertainties and other factors that could cause actual results, opportunities and growth potential to differ materially from those suggested by the forward-looking statements. These risks and uncertainties include, but are not limited to risks with respect to ITNL's growth, business and the industry that it operates within.

ITNL reserves the right to alter, modify or otherwise change in any manner the content of this presentation, without obligation to notify any person of such revision or changes. This presentation cannot be copied and disseminated in any manner.

With references to projects and project companies, short names and brief descriptions are used which may not be representative of the actual description of the project or the name of the project company. These are used for brevity in the presentation and any person accessing such information may get further details of such project or project companies from other data available on the website of the company or other publicly available data


No person is authorized to give any information or to make any representation not contained in and not consistent with this presentation and, if given or made, such information or representation must not be relied upon as having been authorized by or on behalf of ITNL





## In this presentation...

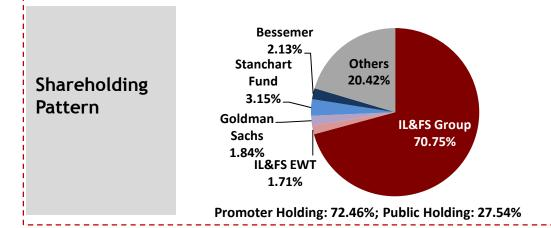
- Company Overview
- Key Differentiators
- The ITNL Group
- Project Portfolio
- Recent Project Awards and Financial Closures
- Project Pipeline
- Road Sector Opportunity
- Financial Performance Parameters
- Key Quarterly Financial Parameters
- Capital Works Remaining to be Executed
- Toll and Annuity Collection on Operational Projects
- Board of Directors and Key Managerial Personnel
- Road Projects

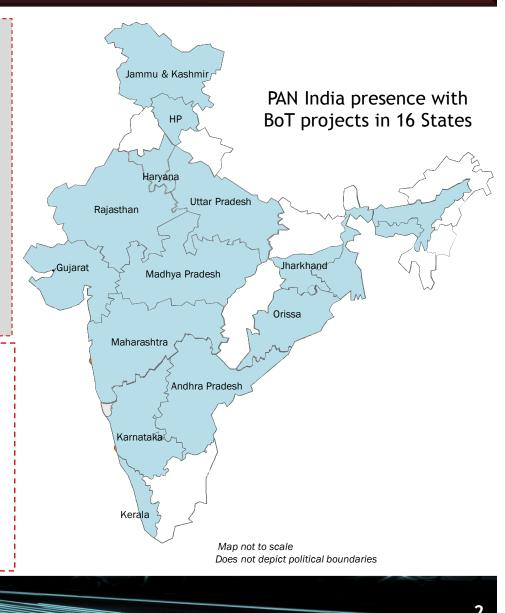


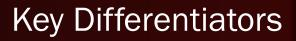
# An Introduction

- IL&FS Transportation Networks Limited (ITNL) has the largest BoT road asset portfolio (in terms of lane kilometer) in India
- ITNL has a pan India presence with projects in 16 states in India
- Promoted by Infrastructure Leasing and Financial Services Limited (IL&FS) in the year 2000
- ITNL has ~13,000 lane km under its road assets portfolio
- Has presence in other sub sectors viz. metro rail, border entry points, bus transportation & multi level parking
- A 'Thought Leader'.....,

IL&FS Transportation plays varied roles such as Sponsor, Project Developer cum Manager, Operations & Maintenance Manager, Design & Value Engineer and Policy Advisor











Market Leadership in the Transportation Infrastructure Sector

- With around 13,000 lane km comprised in 25 projects in its road assets portfolio
- Forays into other surface transportation sub-sectors like metro, bus & border check-post



Track Record of Successful Project Implementation

- Operational portfolio ~6,300 lane kms of highways, operating one bus transportation project
- Projects substantially completed to budget and within time





- IL&FS brand and expertise in finance & other infrastructure areas
- Experience in working with various Government and other Authorities



Partnerships and Bilateral contracts with State Governments

 State Highway Concessions in joint venture with the States of Kerala, Gujarat, Rajasthan & Jharkhand

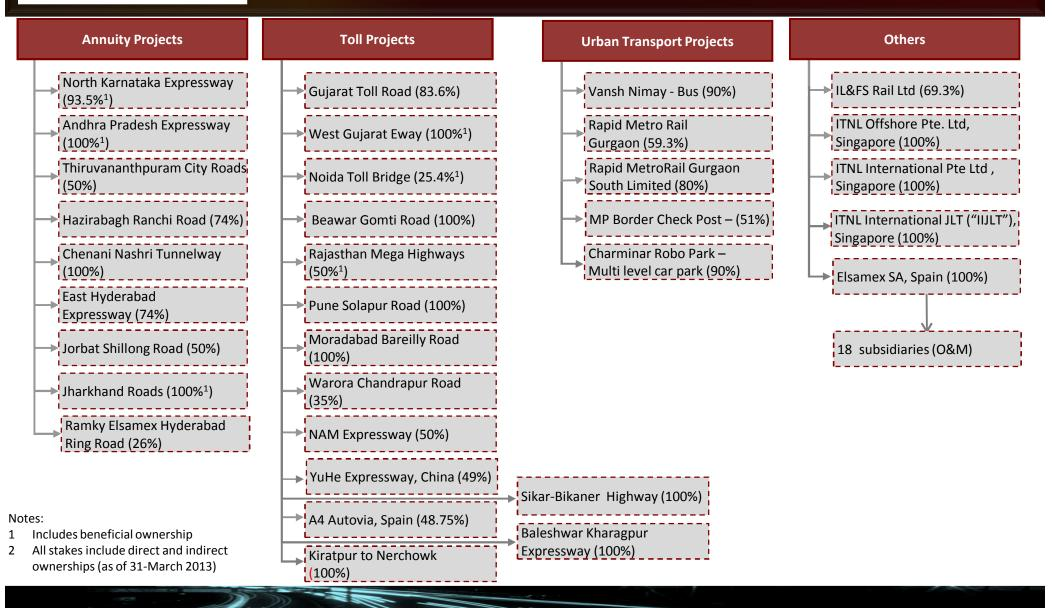


#### Diversified and de-risked portfolio

- Pan India presence with a fair mix of annuity and toll concessions
- Presence in Europe, Latin America through Elsamex SA
- Acquired Operational road project in China

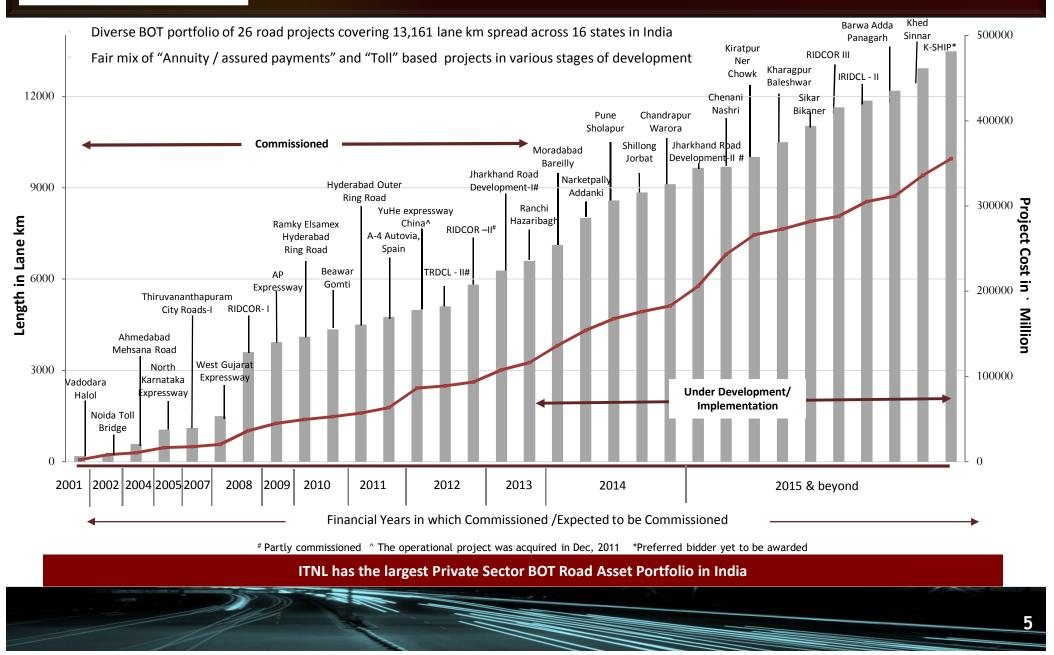


# **Organization Chart**



**LEFS** Transportation

## Portfolio: Road Projects

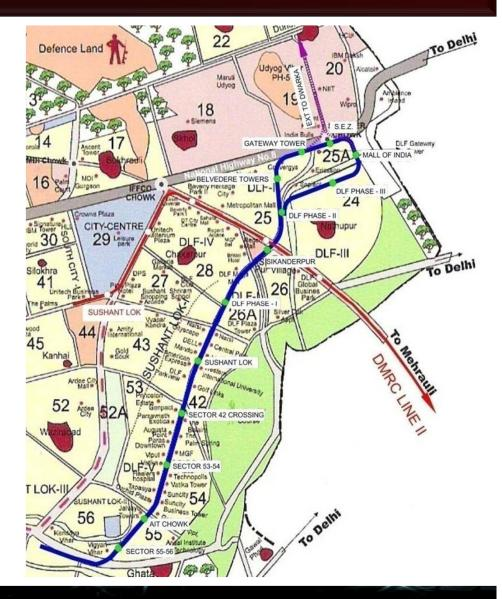


#### **Rapid MetroRail Project:**

- Awarded by Haryana Urban Development Authority (HUDA)
- Metro link from Delhi metro Sikanderpur station to DLF Cyber
  City on NH-8 in Gurgaon around 4.9 km
- Project Cost of ~ INR 1088 cr with a concession period of 99 years ITNL stake in the project ~59.3%
- Likely Commissioning by June 2013 Currently trial runs for safety certification are being carried out

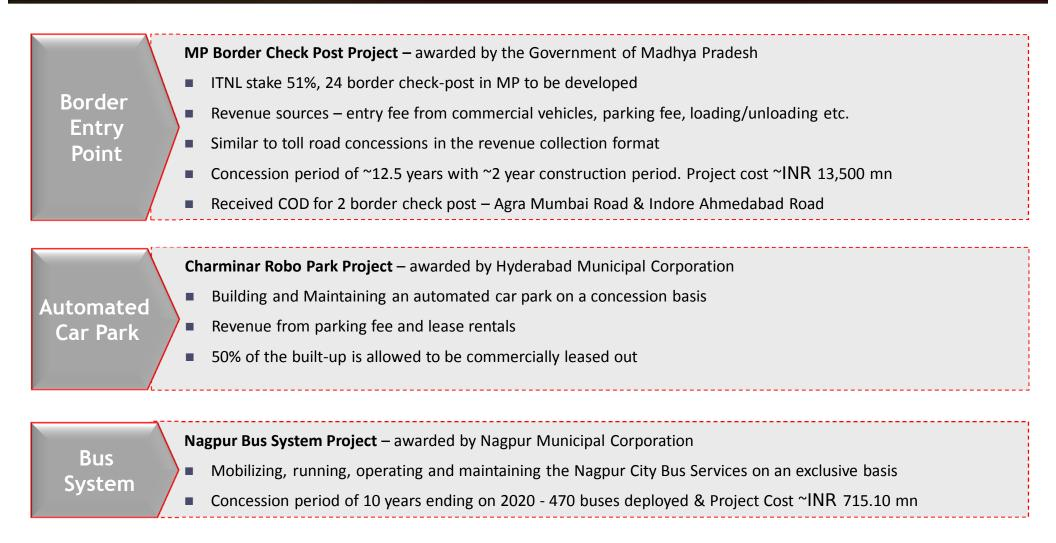
Rapid MetroRail Project (South Extension) :


- Metro link from Rapid Metro Sikanderpur station to Sec 55-56 in Gurgaon along the Golf Course road
- Around 6.5 km long link within Gurgaon CBD
- Project Cost of ~ INR 2143 crs with a concession period of 98 years - ITNL stake in the project ~65%
- Likely Commissioning in FY 2015-16





## Portfolio: Other Concessions







# **Recent Project Awards & Financial Closures**

#### ITNL Secured projects worth around INR 69 billion each year

in the last 2 financial years

Droiost	Authority	BOT	Length	Estimated Cost	
Project	Authority	Туре	(lane km)	(INR Million)	
Two stretches under JARDP	GoJ	Annuity	198	7,330	
Kiratpur to Ner-Chowk in HP	NHAI	Toll	327	22,910	
Baleshwar Kharagpur in West Bengal and Orissa	NHAI	Toll	477	6,600	
RIDCOR ph-III (Rajasthan)	GoR	Toll	607	6,113	
Beawer Gomti Widening (Rajasthan)	MORTH	Toll	233	13,600	
Sikar Bikaner in Rajasthan	GoR	Toll	540	9,014	
KSHIP*	Karnataka	Annuity	332	6,300	
Rapid MetroRail Project (South Extn)	HUDA		6.5km	21,430	
Barwa Adda Panagarh (Jharkhand & West Bengal)	NHAI	Toll	727	24,522	
Khed Sinnar	NHAI	Toll			
Total 137					

#### Debt Tied-up

Project	Debt tied-up ( INR Million)
Additional two stretches under JARDP	5,545
Kiratpur Ner Chowk	16,556
Baleshwar Kharagpur	3,960
Sikar Bikaner	4,000
Rapid MetroRail Project (South Extn)	15,000
Total Debt tied –up	45,061

\* ITNL is the lowest bidder

ITNL Offshore Pte. Ltd. a wholly owned subsidiary of ITNL has raised \$100 million equivalent through a dim sum bond offering issued in Hong Kong, this is the first dim sum bond offering by an Indian non-financial corporate

# **Road Sector Opportunity**

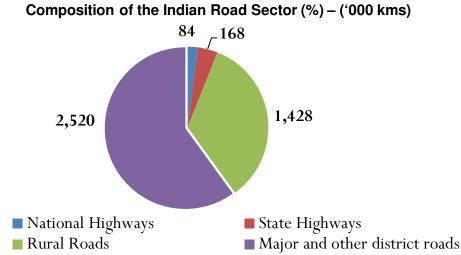


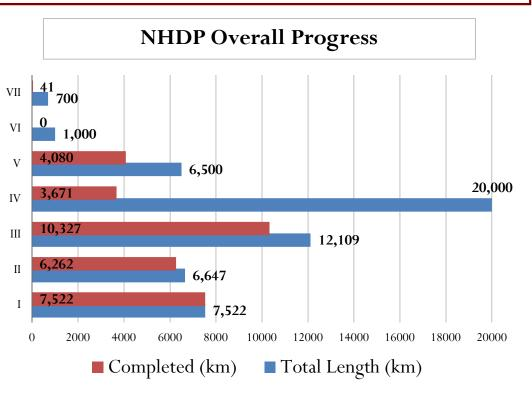
Program	To be awarded (in Km)
NHDP-III	1,782
NHDP-IV	16,329
NHDP-V	2,420
SARDP-NE	21
Total	20,552

Source: MoRTH year end review 2012, National Portals of India

▲IL&FS | Transportation

IL&FS Transportation Networks Limited






- India's road network increased to 4.2 million km from 3.3 million km
- National highways, which comprise 2% of the total network, carry 40% of the traffic; are overloaded at many places or corridors
- Only 24% of national highways are four-laned

# **Project Pipeline**



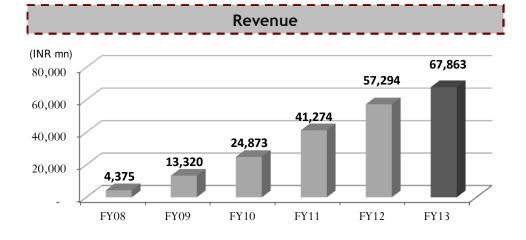
### As of April 30, 2013

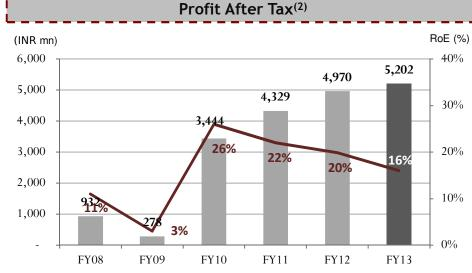
BID PIPELINE								
	RFP	Stage (Post Qua	lification)	RFQ Stage (Pre Qualification)				
	Projects Length (km) Cost (INR Mn)			Projects	Length (km)	Cost (INR Mn)		
NHAI	13	1,288	79,340	15	1,867	185,480		
States	2	212	17,430	14	1,541	174,520		
MORTH				1	63	210,000		
Border Road Organisation	1 14					89,420		
Total	15	1,500	96,770	31	3,485	659,420		



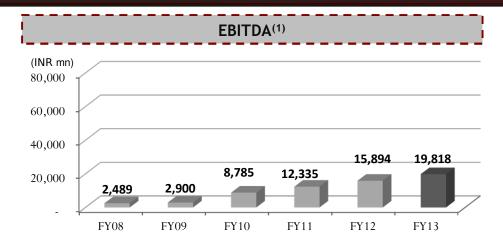
**K IL S Transportation** 

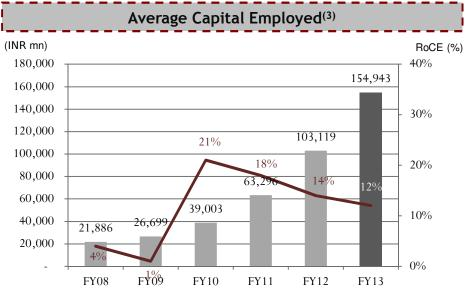
### Financial Parameters (Consolidated)





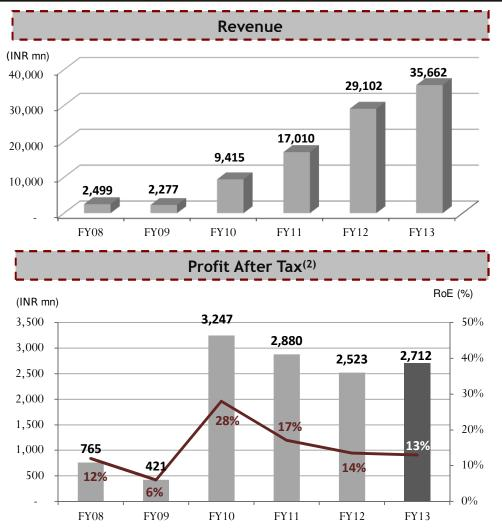
- 1. Includes other income and excludes gain from Foreign exchange fluctuation
- 2. RoE based on average equity;
- 3. RoCE based on average capital employed;







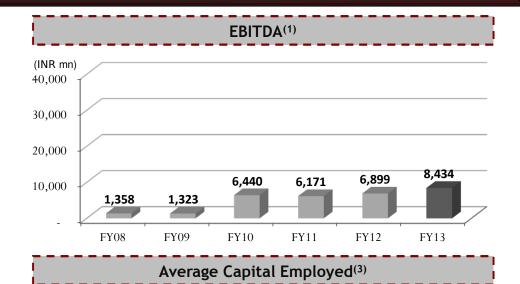
### Financial Parameters (Standalone)

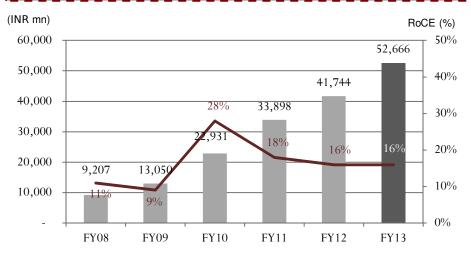


1. Includes other income and including gain from Foreign exchange fluctuation

2. RoE based on average equity;

3. RoCE based on average capital employed;





12



# Profit & Loss Accounts Highlights

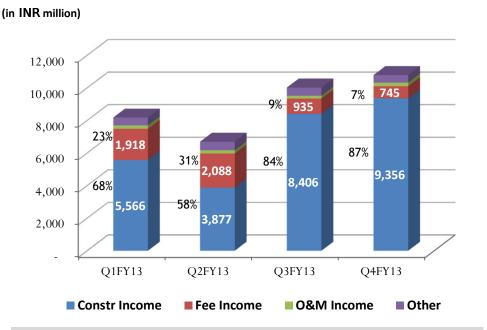
(All figures in INR million)

		Consolidated		Standalone			
Key Parameters	FY13	FY12	% Change	FY13	FY12	% Change	
Revenue	66,449	56,056	19%	33,692	27,726	22%	
Other Income	1,414	1,238	14%	1,970	1,377	43%	
EBITDA	19,818	15,894	25%	8,434	6,899	22%	
EBITDA Margin	30%	28%		25%	25%		
Interest*	11,190	7,282	54%	3,931	2,656	48%	
Depreciation	944	766	23%	110	106	4%	
Profit Before Tax	7,684	7,846	-2%	4,392	4,137	6%	
PAT after minority interest	5,202	4,970	5%	2,712	2,523	7%	

\* In consolidated results, as per the relevant accounting policy, annuity projects are treated as financial assets and shown as receivable in the balance sheet. Hence interest during construction on annuity projects is charged to P&L unlike for toll projects where it is capitalized



## **Standalone Revenue & Expenses**

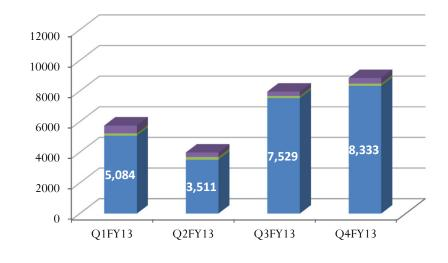


Revenue

- For FY13, construction revenue increased by 27% on account of better execution in existing under construction projects and from projects won during FY12. Construction revenue and fee income were reported at INR 27,205 million and INR 5,686 million respectively
- For the fiscal year, fee income comprised mainly from project development fee from Sikar Bikaner, Baleshwar Kharagpur, Kiratpur Ner Chowk and Rapid Metro South Extension. In addition, there was the usual supervision fee from other projects under construction.


# Expenses

(in INR million)



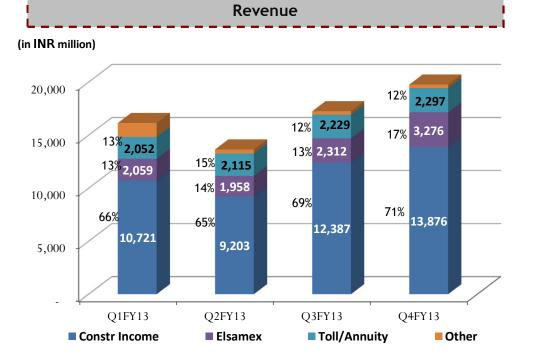
Construction Cost Employees cost Admin & General Exp

- An increase in construction revenue resulted in a corresponding increase in construction costs and hence the EBITDA margin remained in range at 25%. On an absolute basis, EBITDA increased by 22% from INR 6,899 million in FY12 to INR 8,434 million in FY13
- The total operating expense for the company went up by ~22%, mainly on account of increased construction expenses



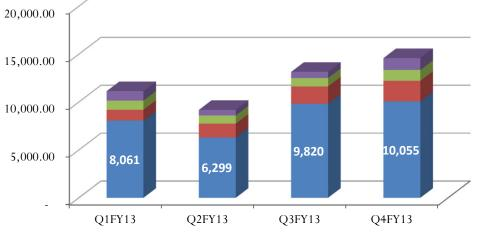


# **Consolidated Revenue & Expenses**




- The total income during the year has gone up by ~19%, primarily on account of an increase of ~61% in the toll/annuity income. In addition, Elsamex reported a 25% revenue growth yoy with INR 9,605 million of revenue in FY13
- Construction income has increased ~16% yoy on account of new projects won in FY12 namely, BKEL, KNCL and SBHL

Expenses (in INR million)

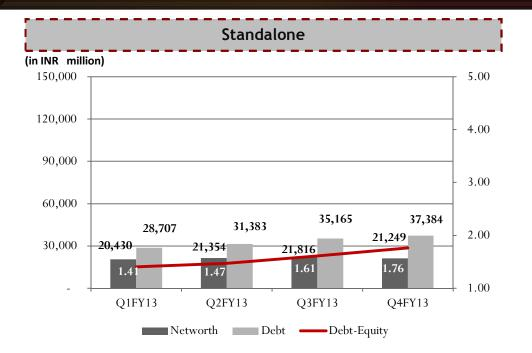


Construction Cost Other Operating Expenses Employees cost Admin & General Exp

- EBITDA margins improved slightly to 30% owing to a 19% increase in operating revenue and a 16% increase in operating expense
- At absolute level EBITDA increased by 25% from INR 15,894 million in FY12 to INR 19,818 million in FY13



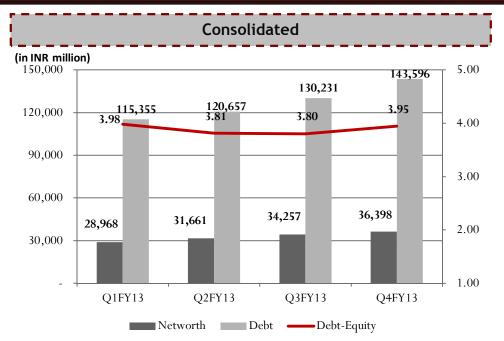
## **Debt Equity Analysis**



▲IL&FS | Transportation

IL&FS Transportation Networks Limited

- The Debt Equity at the standalone level has marginally increased mainly on account of debt taken for providing sub-debt/ investments in new and existing projects
- The standalone debt is mostly unsecured debt for on-lending to SPVs as sub-debt or for equity infusion into projects against cash accruals expected from them



- The ~40% increase in debt at the consolidated level is primarily on account of drawdown happening from the already sanctioned debt. In addition, debt drawn for new projects which have recently achieved financial closure
- For the year debt equity ratio has increased only marginally from 3.70 to 3.85

Incremental Equity Commitment for existing projects is around INR 24,151 million Total Investments made till 31-March-13 (including advance against equity) is INR 32,604 million



### Capital Works remaining to be executed (ITNL proportionate share)

(In INR million as on 31-March-2013) 86,831

59,886


146,717

#### Of current projects

Of projects won this year

#### Total of Capital Works remaining to be executed

Uttar Pradesh Andhra Pradesh 1.45% 1.96% Jharkhand & W Project Himachal Pradesh Non Road Bengal 14.72% Projects 16.73% 15.18% capital Orissa & W. Bengal works State wise 3.68% Non NHAI NHAI Haryana spread of Roads 11.66% 63.83% capital works 21.00% remaining remaining to Rajasthan be completed 16.90% to be J&K 11.96% executed Maharashtra Meghalaya Kerala Jharkhand 0.71% Madhya Pradesh 14.57% 1.51% 2.08% 2.07%



# **IL&FS** Transportation

# **Revenue Collection on Operational Road Projects**

#### Not adjusted for ITNL's stake (All figures in INR million)


Toll Projects under Operation	Average Daily Toll Collection				
	In Q1 FY 13	In Q2 FY 13	In Q3 FY 13	In Q4 FY 13	
Ahmedabad Mehsana Road (Gujarat)	1.70	1.70	1.70	1.70	
Vadodra Halol Road (Gujarat)	1.28	1.24	1.18	1.18	
Noida Toll Bridge (UP)	2.24	2.32	2.53	2.63	
Mega Highways – Rajasthan	5.70	5.33	5.66	5.92	
Rajkot to Jetpur – Gondal (Gujarat)	1.25	1.06	1.35	1.34	
Beawer Gomti (Rajasthan)	0.47	0.45	0.50	0.51	
Yu He Expressway	8.43	8.78	8.80	9.57	
A4 Autovia (Spain)	2.71	2.74	1.83	2.51	

Operational Annuity Projects	Annuity receivable Per Annum	Accrued
		in Q4FY13
Maharashtra Border to Belgaum (Karnataka)	1,010	253
Thirvananthapuram City Roads (Ph-I) (Kerala)	118	64
Kotakatta to Kurnool (Andhra Pradesh)	1,130	283
East Hyderabad Expressway Limited	667	167
Hazaribaugh Ranchi Expressway Limited	1,282	316
Jharkhand Road Project Implementation Company LTD (3 roads)	1,909	496

Total Gross Average Daily Collection from toll and annuity in Q4FY13 has been around INR 43 million

**INR in million** 

Sr.No	Name of the Project	Toll Revenue start date	2007-08	2008-09	2009-10	2010-11	2011-12	2012-13
1	Ahmedabad Mehsana Road (Gujarat)	Feb-03	614	660	747	850	1,037	1,067
2	Vadodra Halol Road (Gujarat)	Oct-00	014	000	/ - /	050	1,057	1,007
3	Noida Toll Bridge (UP)	Feb-01	547	659	706	696	774	888
4	Mega Highways - Rajasthan (Ph - I)	Mar-08	93	546	826	1,063	1,548	2,062
5	Rajkot to Jetpur - Gondal (Gujarat)	May-08	121	225	312	337	380	457
6	Beawer Gomti (Rajasthan)	Aug-10			-	94	168	176
	Total		1,375	2,090	2,591	3,040	3,907	4,650

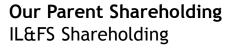


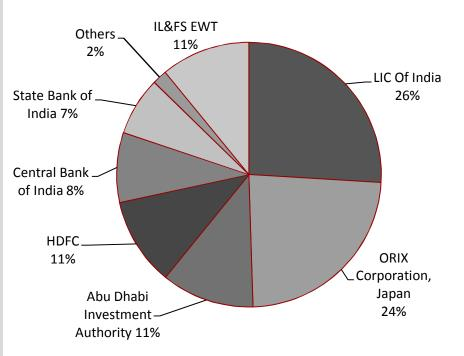


# IL&FS - Strong Parentage

#### IL&FS Overview

- Incorporated in 1987 as a JV between the Central Bank of India (CBI),
  Housing Development Finance Corporation Limited (HDFC) and Unit Trust
  of India (UTI) to commercialize infrastructure projects and work with public
  & private sector project sponsors
  - Offers a full range of financial, project development and management services including investment banking, project financing, project development, management and implementation, asset management, corporate advisory and back office services through Group companies
  - Identifies need-driven projects including roads, bridges, power, ports, water supply, area development which can be commercially viable and works on structural / financial solutions to enhance project viability
- Has expertise across diverse sectors such as transportation, area development, cluster development, finance, power, ports, water and waste management, urban infrastructure, environment, education and tourism
  - Track record of promoting and financing public infrastructure projects in India for over 25 years
- Strategic relations with Governments of 17 states across India and ongoing relationships with various departments of the Central Government
  - Benefits to ITNL in negotiating bilateral contracts with state and central government entities when such bodies are seeking customized proposals

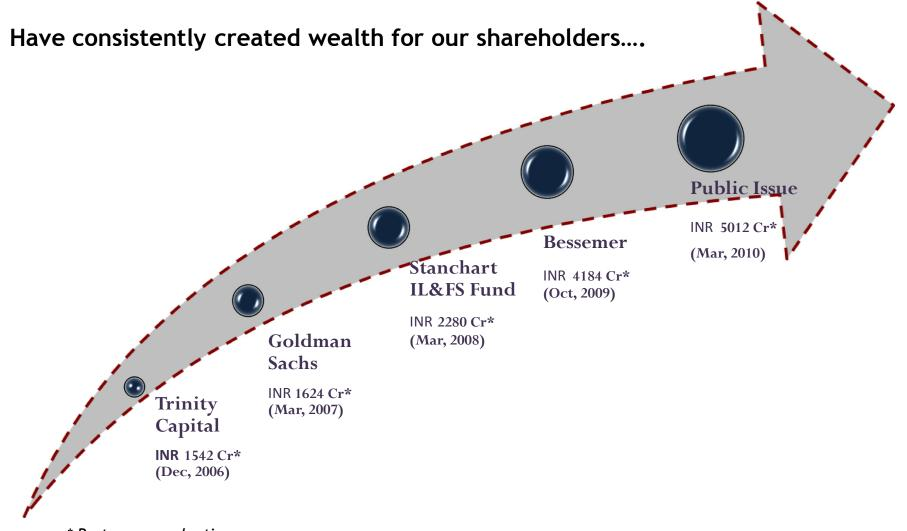







# **IL&FS** Transportation

# Value for Shareholders



\* Post money valuation






# **Experienced Board of Directors**

#### Independent Directors

Name	Designation
Mr Deepak Dasgupta	Chairman; Former Chairman, NHAI
Mr RC Sinha	Former Vice Chairman & MD, Maharashtra Airport Development Company Limited
Mr HP Jamdar	Former Principal Secretary, Government of Gujarat
Mr Deepak Satwalekar	Former Managing Director & CEO, HDFC


#### **Non-Independent Directors**

Name	Designation
Mr Ravi Parthasarthy	Chairman, IL&FS
Mr Hari Sankaran	Vice Chairman and MD, IL&FS
Mr Arun K Saha	Joint Managing Director, IL&FS
Mr Vibhav Kapoor	Group Chief Investment Officer, IL&FS
Mr Pradeep Puri	CEO, Metco Projects
Mr K Ramchand	Managing Director
Mr Mukund Sapre	Executive Director





K. Ramchand Managing Director	He has over 31 years of experience in urban and transport infrastructure development sector
Mukund Sapre Executive Director	He has over 28 years of experience in the industry.
Harish Mathur Chief Executive	Has over 34 years of experience in various road construction projects.
George Cherian Chief Financial Officer	He has over 36 years of experience in accounting and finance. Responsible for Financial and Accounting matters, Statutory Compliances and Financial Planning
S C Mittal Senior Vice President	He has over 29 years of experience in the industry. He heads our in-house design unit
Krishna Ghag AVP & Company Secretary	He has over 29 years of experience in the industry. He is the compliance officer, legal adviser and Company Secretary



# **Road Projects**



# **Operational Projects**

Name of Project	North Karnataka Expressway Limited (NKEL)	West Gujarat Expressway Limited (WGEL)	Noida Toll Bridge (NTBCL)	Vadodara Halol Toll Road (GRICL)	Ahmedabad - Mehsana Road (GRICL)
Authority	NHAI	NHAI	NOIDA	Govt. of Gujarat	Govt. of Gujarat
State	Karnataka	Gujarat	Delhi & Noida	Gujarat	Gujarat
ВОТ Туре	Annuity	Toll	Toll	Toll	Toll
Project (Lane Km)	472	389	60	190	333
Project Cost (Rs Mn)	5,995	2,758	5,888	1,709	3,422
Debt Outstanding as at March 31, 2013 (Rs. Mn)	2,916	1,699	768	1,526	
Grant (Rs. Mn)	-	180	-		
Date of Start (Concession)	June-02	Sept-05	Dec-98	Apr-99	Apr-2000
Concession Period	17.5 years	20 Years	30 yrs (extendable)	30 yrs (extendable)	30 yrs (extendable)
Description	4 laning of the section of the Belgaum to Maharashtra Border aggregating 77 km on BOT (Annuity) basis	Widening / Improvement of the Rajkot – Jeptur - Gondal Section from 2 Iane to 4 Iane; on National Highway No. 8 B (NH-8B) in state of Gujarat	Development of a toll bridge and approach roads connecting Delhi to NOIDA on BOOT basis	4 Laning of Vadodara Halol road Km 8.0 to 40.0 of SH 87 with service road in the state of Gujarat on BOOT Basis	4-Laning of Ahmedabad Mehsana Road (SH-41) with service roads from Km 19.0 to 70.6 and Kadi spur road (11.5 Km) in the state of Gujarat on BOOT Basis




# **Operational Projects**

Name of Project	Andhra Pradesh Expressway (APEL)	Thiruvananthapuram City Roads (Phase I) (TRDCL)	Mega Highways Project Rajasthan (RIDCOR) Phase I	Beawar Gomti Road (IRIDCL)
Authority	NHAI	KRFB	Govt. of Rajasthan	MORTH
State	Andhra Pradesh	Kerala	Rajasthan	Rajasthan
ВОТ Туре	Annuity	Annuity	Toll	Toll
Project (Lane Km)	328	51	2106	248
Project Cost (Rs Mn)	8,629	1,083	16,500	3,550
Debt Outstanding as on March 31, 2013 (Rs. Mn)	6,423	457	16,770	3,308
Grant (Rs. Mn)	-	-	2150 (Interest free loan from GOR)	390
Date of Start (Concession)	Sept-06	Jul-07	Jan-06	Oct-09
Concession Period	20 years	17.5 Years	32 Years	30 Years if 4 lane is done otherwise 11 Years
Description	Kotakatta Bypass to Kurnool on NH-7 in the state of Andhra Pradesh under North South Corridor (NHDP Phase II) on BOT (Annuity) Basis	Thiruvananthapuram City Roads Improvement Project	Improvement of following project road stretches aggregating 1053 km - Phalodi to Ramji ki Gol, Hanumangarh to Kishangarh, Alwar to Sikandra, Lalsot to Kota and Baran to Jhalawar	Widening of 2-lane road to 2- lane + Paved Shoulder in Beawar – Gomti Section of NH- 8 from km 58.245 to km 177.050 in the State of Rajasthan on DBFOT Basis



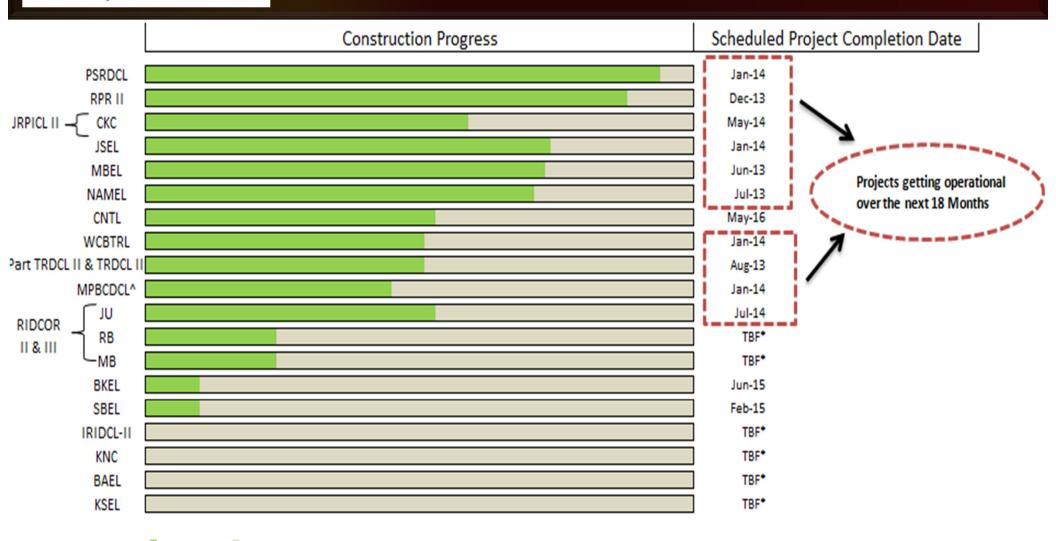
# **Operational Projects**

Name of Project	East Hyderabad Expressway Ltd (EHEL)	Jharkhand Accelerated Road Development Programme (JRPICL)	Hazaribagh Ranchi Expressway Limited (HREL)
Authority	HUDA	GOJ	NHAI
State	Andhra Pradesh	Jharkhand	Jharkhand
ВОТ Туре	Annuity	Annuity	Annuity
Project (Lane Km)	173	418	319
Project Cost (Rs Mn)	4,278	14,546	10,132
Debt Outstanding as on March 31, 2013 (Rs. Mn)	3,264	18,145 (Total JRPICL Debt)	8,749
Grant (Rs. Mn)	777	-	-
Date of Start (Concession)	Dec-07	RRR- 22 March 2010 RPR I – 13 April 2010 AdityaPur Kandra – 2 feb 2012	Aug- 2010
Concession Period	15 Years	RRR- 17.5 Year RPR I – 17.5 Year AdityaPur Kandra –15.75 Year	18 Years
Description	8 – Laning Outer Ring Road in Hyderabad from Pedda Amberpet to Bongulur from Km 95.000 to Km 108.000 on BOT (Annuity) basis	Improvement works of Jharkhand Roads - Ranchi Ring Road - Ranchi Patratu -Four Laning of Adityapur-Kandra stretch.	4 Ianing of Hazaribagh – Ranchi Section Of NH-33 in State Of Jharkhand Under NHDP Phase III On BOT (Annuity) Basis



### Status – Project under Construction





Constructed To be Constructed

\* Appointed Dates yet to be finalized

^ 2 of the Check Posts are operational as on April 26, 2013

Indicates Physical Progress


27



IL&FS Transportation Networks Limited

# **Project Under Implementation**

Name of Project	Thiruvananthapuram City Roads (Phase II & III) (TRDCL)	Pune Sholapur Road Development Company Limited (PSRDCL)	Mega Highways Project, Rajasthan (RIDCOR) Phase II	Chandrapur Warora (WCBTRL)	Moradabad to Bareilly (MBEL)
Authority	KRFB	NHAI	Govt. of Rajasthan	PWD, Maharashtra	NHAI
State	Kerala	Maharashtra	Rajasthan	Maharashtra	Uttar Pradesh
ВОТ Туре	Annuity	Toll	Toll	Toll	Toll
Project (Lane Km)	107	571	715	275	522
Project Cost (Rs Mn)	2,626	14,027	8,126	6,886	19,836
Debt Outstanding as at March 31, 2013 (Rs. Mn)	1347	7,651	4,723	1224	10,559
Grant (Rs. Mn)	1,190 (award)	2,850	465.4 (Interest Free Loan from GOR)	1,763	4,433
Appointed Date	Jun -09	Sept - 11	-	Jan -11	Dec - 10
Scheduled Project Completion Date	TRDCL II – Mar-13 TRDCL III – Aug -13	Jan-14	Jul-14	Jan-14	Jun-13
Concession Period	15 years	20 years	32 years	30 years	25 years
Description	Thiruvananthapuram City Roads Improvement Project	4 laning of Pune - Sholapur Section of NH-9 from in the state of Maharashtra under NHDP phase III on DBFOT basis	1 2	4 Laning of Warora Chandrapur Ballarpur Bamni road on SH 264 in Maharashtra on DBFOT basis	4 Laning Of Moradabad Bareilly Section Of Nh-24 in Uttar Pradesh Under NHDP Phase III





# **Project Under Implementation**

Name of Project	Chennani - Nashri (CNTL)	Jorabat Shillong (JSEL)	Narketpally - Addanki (NAMEL)	M P Border Check Post (MPBCDCL)	Jharkhand Accelerated Road Development Programme (JRPICL)	Kiratpur Ner Chowk (KNEL)
Authority	NHAI	NHAI	Govt. of Andhra Pradesh	MPRDC	Govt of Jharkhand	NHAI
State	Jammu & Kashmir	Assam & Meghalaya	Andhra Pradesh	Madhya Pradesh	Jharkhand	Himachal Pradesh
ВОТ Туре	Annuity	Annuity	Toll	Fees Collection	Annuity	Toll
Project (Lane Km)	38	262	888	NA	245	327
Project Cost (Rs Mn)	37,200	8,240	17,605	13,500	8,732	22,910
Debt Outstanding as at March 31, 2013 (Rs Mn)	15,933	4,310	7,550	4.876	Included in Debt of JRPICL	-
Grant (Rs. Mn)	-	-	4670	-	Nil	1,345.7
Appointed Date	May - 11	Jan - 11	Jan - 11	May – 11	RPR II – April 2010 Chaibasa Kandra – Nov 2011	Pending
Scheduled Project Completion Date	May-16	Jan-14	July-13	Jan -14	Мау-14	-
Concession Period	20 years	20 years	24 years	12.5 years	17.5	28
Description	4 Lanning of Chenani to Nashri section of NH-1A including 9 Km long tunnel on BOT (Annuity) basis in Jammu and Kashmir	4 Laning of Jorabat- Shillong (Barapani) section of NH-40 in Assam & Meghalaya	4-Laning of Narketpally – Addanki – Medarametla Road (SH-2) in Andhra Pradesh	Development of 24 Border Check post in MP on BOT Basis	Two laning of the Chaibasa- Kandra-Chowka stretch in Jharkhand on BOT Annuity basis & Improvement works of Patratu to Ramgarh Road	Four laning of Kiratpur-Ner Chowk section of NH 21 in Himachal Pradesh on BOT (Toll)

29

### ▲ILSFS | Transportation

IL&FS Transportation Networks Limited


# **Project Under Implementation**

Name of Project	Kharagpur Baleshwar Road (BKEL)	Sikar Bikaner	Beawer Gomti (Additional)	Barwa Adda Panagarh	Khed Sinnar	Mega Highways Project, Rajasthan (RIDCOR) III
Authority	NHAI	MoRTH	MoRTH	NHAI	NHAI	Govt. of Rajasthan
State	West Bengal & Orissa	Rajasthan	Rajasthan	Jharkhand & West Bengal	Maharashtra	Rajasthan
ВОТ Туре	Toll	Toll	Toll	Toll	Toll	Toll
Project (Lane Km)	477	540	217	727	557	607
Project Cost (Rs Mn)	6,600	9,014	13,600	24,522	19,307	6,113
Debt Outstanding as at March 31, 2013 (Rs Mn)	-	-	-	-	-	1,500
Grant (Rs. Mn)	350 (Premium)	2473	390	420 (Premium)	2966	1610 (Interest Free Loan from GOR)
Appointed Date	Jan – 2013	Feb - 2013	Financial closure pending	Received Letter of Award	Received Letter of Award	-
Scheduled Project Completion Date	Jun – 2015	-	-	-	-	-
Concession Period	24 Years	25 Years	30 Years	20 Years	20	32
Description	U U	Operation of Two laning of Sikar Bikaner Section in Rajasthan	existing two lane section on the Beawar Gomti section of National	Panagarh Bypass in the	Four-Laning of Khed - Sinnar Section of NH-50 from 42.000 km to 177.000 km in the State of Maharashtra under NHDP Phase IV B on DBFOT Basis	stretches aggregating

# **IL&FS** Transportation Networks Limited

# Glossary

Acronym	Full Form
IL&FS	Infrastructure Leasing and Financial Services
ITNL	IL&FSTransportation Networks Limited
SPV	Special Purpose Vehicle
BOT	Build Operate Transfer
HUDA	Haryana Urban Development Authority
COD	Commercial Operation Date
NHDP	National Highway Development Plan
SARDP	Special Accelerated Development Programme
RFP	Request for Proposal
RFQ	Request for Qualification
NHAI	National Highway Authority of India
MoRTH	Ministry of Road Transport and Highways
PSRDCL	Pune Sholapur Road Development Company Limited
MBEL	Moradabad Bareilly Expressway Limited
NAMEL	Narketpally Addanki Medermetala Expressway Limited
JSEL	Jorabat Shillong Expressway Limited





# Glossary

Acronym	Full Form
JARDP/JRPICL	Jharkhand Accelerated Road Development Programme / Jharkhand Road Projects Implementation Company Limited
RPR II (Part of JRPICL I)	Patratu Dam – Ramgarh Road
CKC (Part of JRPICL II)	Chaibasa Kandra Chowka Road
CNTL	Chenani Nashri Tunnelway Limited
WCBTRL	Warora Chandrapur Ballarpur Toll Road Limited
TRDCL	Thiruvananthapuram Road Development Company Limited
MPBCDCL	Madhya Pradesh Border Checkpost Development Company Limited
RIDCOR	Road Infrastructure Development Company of Rajasthan Limited
JU (Part of RIDCOR II)	Jhalawar to Ujjain
RB / MB (Part of RIDCOR III)	Rawatsar — Nohar — Bhadra Road / Mathura (UP Border) — Bhadoti Road
BKEL	Baleshwar Kharagpur Expressway Limited
SBHL	Sikar Bikaner Highway Limited
KNC	Kiratpur Ner Chowk Expressway Limited
BAEL	Barwa Adda Expressway Limited
KSEL	Khed Sinnar Expressway Limited
K-SHIP	Karanatka State Highway Improvement Project

# Thank You



# **K** Transportation

#### IL&FS Transportation Networks Limited The IL&FS Financial Centre C-22, G Block, Bandra Kurla Complex Bandra (East), Mumbai - 400 051

Board:	+91 22 2653 3333
Fax:	+91 22 2652 3979
Email:	itnlinvestor@ilfsindia.com